

**SECTION 6** 

# TROUGH & RESERVOIR VALVES & RELATED PRODUCTS



Code Description Size

### FULL FLOW (AP) - ACETYL TROUGH VALVE

Economy Acetyl sleeve valve - full flow design for fast filling large troughs.

#### Application: Medium to large troughs

- Working pressure: 0 1,200 kPa (170 psi)
- Flow rate @ 600kPa (87psi) 218 litres/min
- Minimum Temperature 1°
- Maximum Water Temperature 60°
- Float size: 150mm (not included)


AP15	Standard with cord	15mm
APT15	Standard no cord	15mm
AP20/25	AP Standard Fitting	20/25mm
20/25mm bush (included) for 25mm inlet		

AP20LC	AP Long Tail	20mm
APT20SA	Short Arm No cord	20mm
AP25LC	AP Long Tail	25mm

### **AP SPARE PARTS**

AAT	Spare Arm Long	350mm
AAM	Spare Arm Medium	240mm
AAS	Spare Arm Short	195mm
AATB	Spare Arm Bent	270mm
AOR	O-Ring	
ASW	Washer	
APP	Plunger black	
PAP02	Body bare for old style 20m	nm AP/APT
PAP02/25	Body Bare for old style 25n	nm AP/APT
PAP05	Seat Cap & Washer	





COLOUR CODE GREEN

RKAP	Service Kit
	Contains Plunger Black, "O" Ring, Washer, Cotter Pin, Plunger Lubricant

#### FULL FLOW (AB) - BRASS TROUGH VALVE

Robust brass sleeve valve - full flow design for fast filling medium to large troughs and high pressure applications up to 175 psi (1,200 kpa)

350mm

195mm 270mm

#### Application: Medium to large troughs


- Working pressure: 0 1,200 kPa (170 psi)
- Flow rate @ 600kPa (87psi) 218 litres/min
- Float size: 150mm (not included)
- Minimum Temperature 1°
- Maximum Water Temperature 60°

AB Trough Valve	20/25mm	

#### **AB SPARE PARTS**

ABC20

AAT	Spare Arm Long
AAS	Spare Arm Short
AATB	Spare Arm Bent
AOR	O-Ring (spare part)
ASW	Washer (spare part)
APB	Plunger Grey
PAP05	Seat Cap & Washer





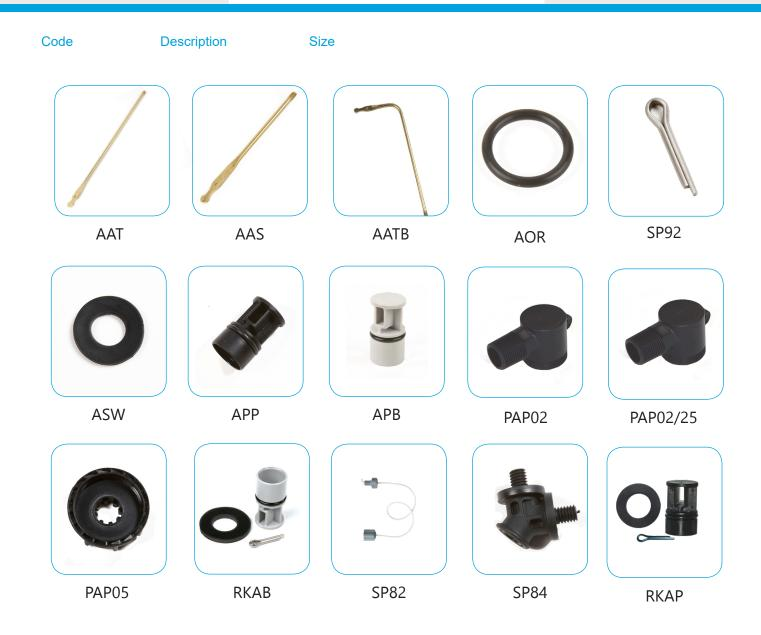
RKAB Service Kit Contains Plunger Grey, "O" Ring, Washer, Cotter Pin, Plunger lubricant

# **SECTION 6**



# TROUGH & RESERVOIR VALVES & RELATED PRODUCTS





## SPARE PARTS AP/AB

SP82	Cord and nipple
SP84	Twin Float Adaptor
SP92	Stainless Steel Cotter Pin - 4mm